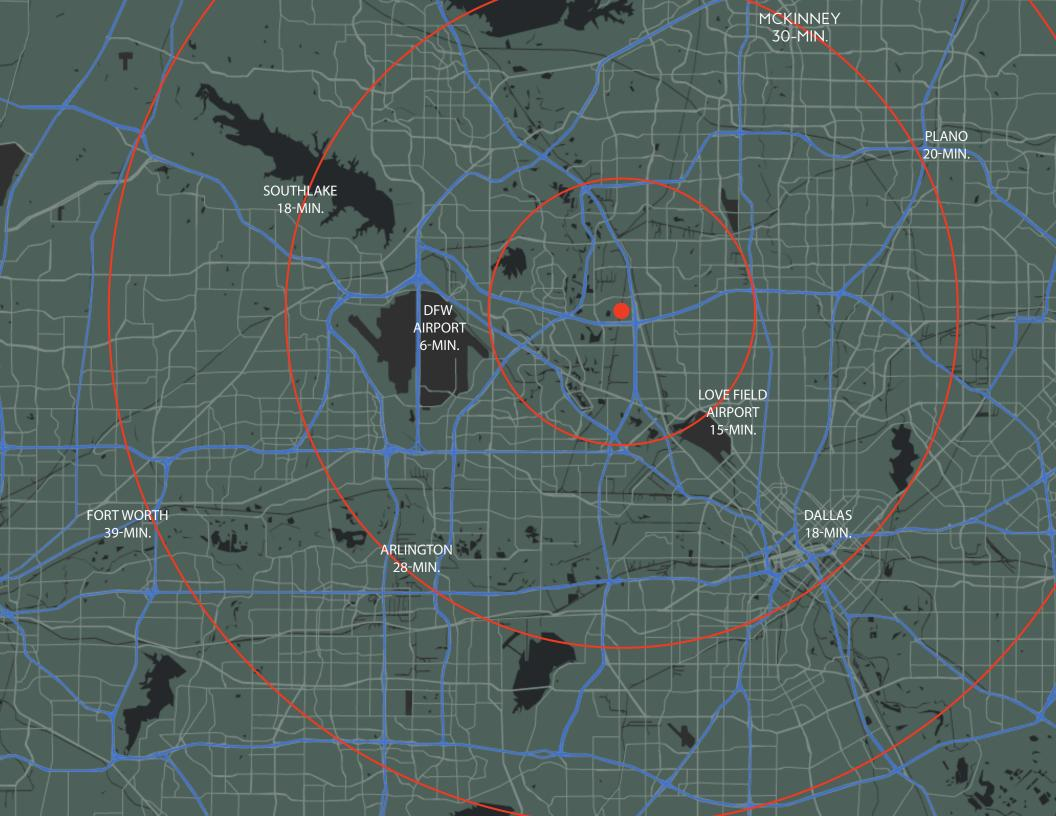




175K SF DISTRIBUTION CENTER - 10,923 SF AVAILABLE NOW - NW CORNER OF IH-635 AND I-35E 2261 MORGAN PARKWAY, FARMERS BRANCH, TX





BUSINESS PARK FEATURES

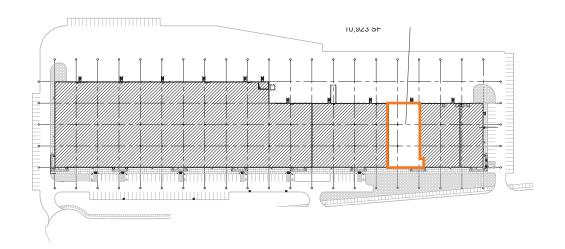
- 225-acre master planned development
- Several build to suit options for office campuses and distribution centers
- Overlooking a 57-acre lake
- Spacious greens and waterways
- Committed to energy conservation, sustainability and long-term value
- Architectural design guidelines for quality and aesthetics
- Unbeatable access to IH 35E, IH 635, and SH 190
- Close proximity to downtown Dallas and D/FW's two major airports
- Adjacent to business areas such as The Galleria and Las Colinas

DATA AND FIBER AVAILABILITY

- Multiple fiber providers: Zayo Metro, Fiber Light, Time Warner Cable, and others
- Contracted providers offer the best electricity rates in the deregulated Texas market
- Connectivity between selected buildings
- Underground infrastructure providing uninterrupted service and reliability
- Located on the Texas Oncor grid

BUILDING SPECIFICATIONS

10,923 SF AVAILABLE 5 - 9'X10' DOCK DOORS 32' CLEAR HEIGHT 196 TOTAL PARKING SPACES 150' BUILDING DEPTH 4'X8' SKYLIGHTS 50'X50' BAY SIZE BACK LOADING BUILDING ESFR SPRINKLER APPROX. 25.4 ACRES



ACCESS/ROUTES




LOCATION



FIBER MAP



BUILDING ELEVATION



D/FW'S MOST ACCESSIBLE BUSINESS ADDRESS IS LOCATED AT MERCER BUSINESS PARK. THE 225-ACRE BUSINESS PARK IS LOCATED AT THE CROSSROADS OF IH 35E, IH 635, AND NEAR PRESIDENT GEORGE BUSH TURNPIKE. THIS EASILY-ACCESSIBLE LOCATION OFFERS GREAT VISIBILITY AND SHORT DRIVE TIMES TO REACH EVERY CORNER OF THE METROPLEX.

MASTER PLAN AERIAL PHOTOGRAPHY



















GEORGE BILLINGSLEY 214.270.1001 GBILLINGSLEY@BILLINGSLEYCO.COM

BILLINGSLEY COMPANY | 1722 ROUTH STREET | SUITE 770 | DALLAS, TEXAS 75201 | BILLINGSLEYCO.COM © BILLINGSLEY COMPANY 2015. ALL RIGHTS RESERVED.



