



6275

W. PLANO PKWY.



#### **Table of Contents**

CAMPUS LOCATION

DEMOGRAPHICS

AMENITY CENTER

ADDITIONAL AMENITIES

CAMPUS OVERVIEW

FLOORPLAN

TYPICAL FLOORPLAN

SUSTAINABILITY & TECHNOLOGY

CONTACT





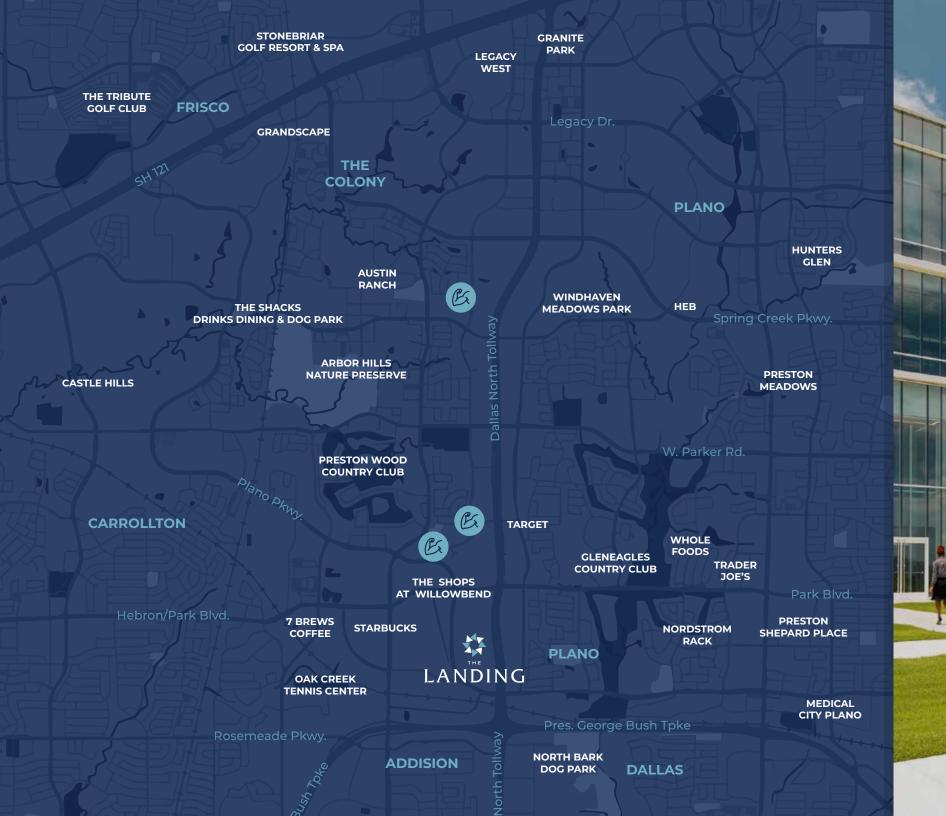
## Let's partner together and reach new heights.

SUCCESS HAS MANY SIDES, AND WE'RE HERE TO HELP YOU NAVIGATE THEM ALL.

A prime North Dallas address near where your employees live, and where business is done today. Enjoy immediate access to major highways, restaurants and retail, with the flexibility to grow as your company evolves.

Join a vibrant community of creative business minds with a tech-forward edge, and backed by an award winning property team that is truly invested in your success. It's the ultimate corporate environment, perfected from every angle.





# A Campus Close to Everything.







Less than a 5 minute drive



## The Workforce Advantage.



LABOR FORCE OF

4,000,000

IN THE DFW AREA



73%

OF DFW RESIDENTS ARE OF

**WORKING AGE** 

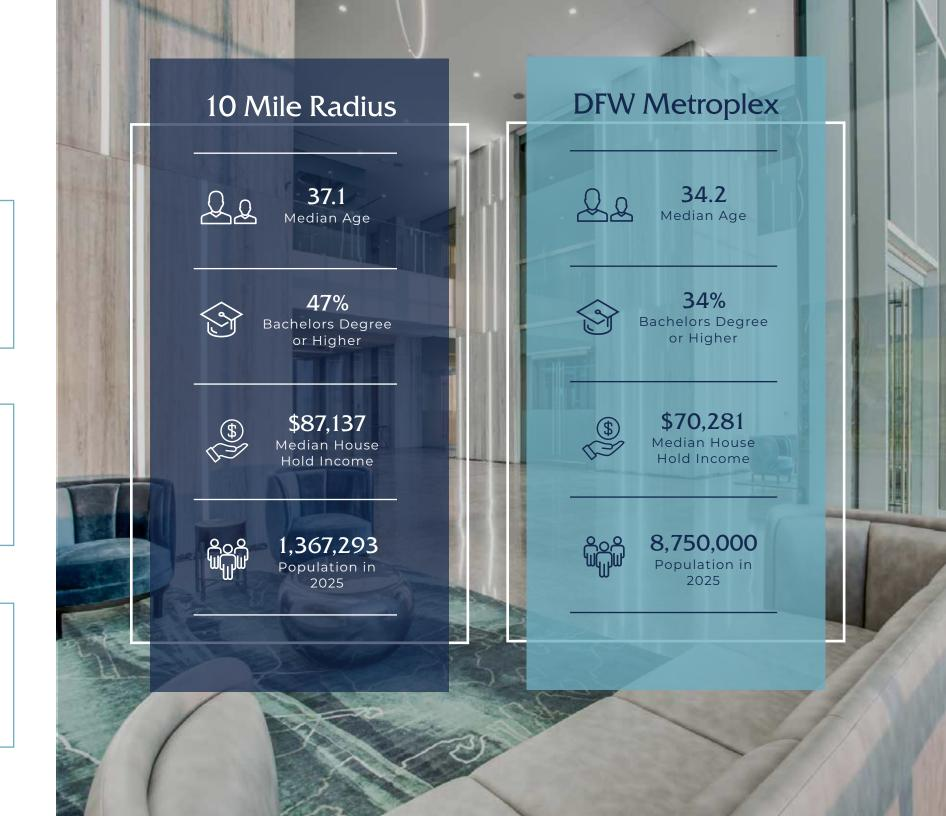


57%

OF WORKERS HAVE A

**COLLEGE EDUCATION** 

\*Nearly **51%** holding a bachelors or another advanced degree. Percentage is based on a **5 mile radius**.











# The Landing's Amenity Center

#### **LOCATED NEXT DOOR**

6221 W. PLANO PARKWAY

100 Seat Conference Center

The Hangar Cafe
Breakfast, Lunch, Coffee, Teas, Juices, & More!

Fitness Center with Cardio & Free Weights

Locker Rooms with Showers & Towels

Park with Paved Walking Trail Outside

Art & Sculpture Throughout Community

#### **Additional Amenities**

- · Food trucks & lobby food delivery service
- · Outdoor areas with grills & wi-fi
- Monthly tenant events & contests
- · Unbeatable access to North Dallas and the Tollway
- · Top-of-building signage opportunities
- · Visibile from Dallas North Tollway
- · Class AA drive-up appeal
- Walking distance to Shops At Willow Bend and hundreds of restaurants & retail on Park Blvd















### 6275 W. Plano Pkwy. -

#### 6 Buildings

Expansion Opportunities

6111: 181,711 sf (Built 2016)

6201: 173,458 sf (Built 2020)

6275: 238,652 sf (Built 2023)

Building 4: 180,900 sf (Future)

Building 5: 172,800 sf (Future)

Building 6: 158,400 sf (Future

#### 6221 W. PLANO PKWY. AMENITY CENTER

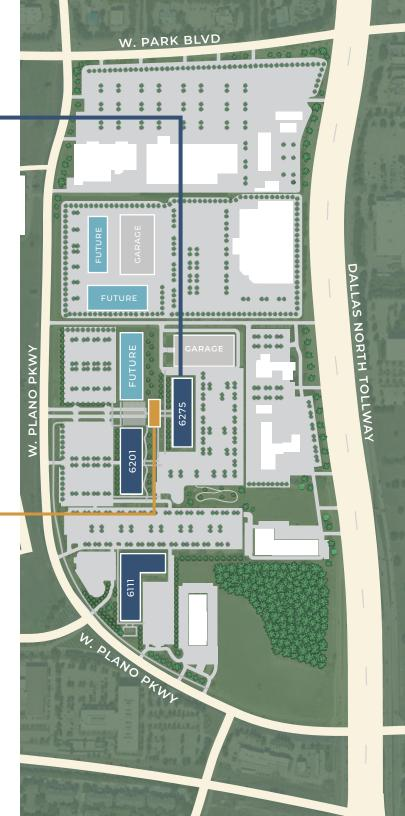
4,300 sf Fitness Center

Locker Rooms + Towel Service

100 Seat Conference Center

The Hangar Cafe
Serving Breakfast, Lunch & Craft Coffee

Park with Paved Trails, Grills & Outdoor Seating

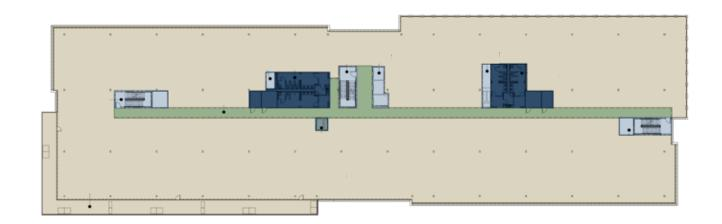


### Typical Floor Plan

48,000 RSF FLOOR PLATES

STRUCTURE BAY: 30' X 40'

15' SLAB TO SLAB













## Working for a Sustainable Future.

Billingsley is committed to green practices and tracks our recycling programs to help tenants earn ESG points.

10,139 tons of recycled36,395 pounds of e-waste

**4,737** saved trees

**8.4 million** kWh of saved energy

13.5 million gallons of water saved

267,264 pounds of paper saved

All Billingsley office building electricity contracts are 100% renewable energy.

### A Higher Bar for High Tech

- Two separate substations
- Generator pad sites in all buildings
- High-speed fiber-optic cabling
- Multiple fiber providers: AT&T, XO,
  Grande and Verizon
- SONET ring fiber-optic infrastructure ensures companies are always online
- Connectivity between buildings
- Underground infrastructure provides uninterrupted service and reliability

MIN

Modular design allows for quick modification

